

### Market Movement from 18th May 2020 to 23rd May 2020

- The market remained low during the week but the Dow Jones gained 1000 points on Tuesday as the results of the pharma company moderna tests came positive and the cotton futures gained on Tuesday. And end of week July ICE Cotton future lost with 64 points W/W.
- U.S. Export Sales were weaker compared to the last week. Shipment also slow to require to achieve target.
- Indian physical market again got rhythm and daily arrival cross 50,000 bales. Indian
  mill also resumes their operations partially. At current rate they get parity to work.
- CCI also active in all area.
- Indian basis remained between -2.50 to -3.80.
- Indian Rupee remained weaker between 75.61 to 75.95 against USD during this week.



#### Global

### **US Weekly Export Sales**

- Net UPLAND sales of 1,28,900 RB for 2019-2020 were down 46 percent from the previous week and 51 percent from the prior 4-week average. Increases primarily China (1,53,600 RB, including 1,800 RB switched from Vietnam and decreases of 5,500 RB), Turkey (5,400 RB, including decreases of 1,000 RB), Vietnam (3,900 RB, including decreases of 3,800 RB), Nicaragua (2,200 RB switched from Vietnam), and Taiwan (2,200 RB), were offset by reductions primarily for Bangladesh (16,300 RB), Thailand (11,900 RB), Japan (4,000 RB), Malaysia (3,500 RB), and Mexico (2,800 RB).
- For 2020-2021, net UPLAND sales of 1,20,200
  RB were primarily for China (79,200 RB),
  Bangladesh (19,800 RB), and Thailand (11,200 RB).

<b>US Export Sales</b>	14-May-2020	
Marketing Ye	ar 2019-20	
Upland Gross Sales	1,86,400	
Cancellation	57,500	
Net Upland Sales	1,28,900	
PIMA Gross Sales	600	
Cancellation	0	
Net PIMA Sales	600	
Total Gross Sales	1,87,000	
Total Cancellation	57,500	
Total Net Sales	1,29,500	
Shipme	ents	
UPLAND	2,52,200	
PIMA	4,600	
Total Shipment	2,56,800	
Marketing Ye	ar 2020-21	
Net Upland Sales	1,20,200	
Net PIMA Sales	0	
Total Net Sales	1,20,200	

- UPLAND Exports of 2,52,200 RB were up 4 percent from the previous week, but down 11 percent from the prior 4-week average. Exports were primarily to China (64,100 RB), Vietnam (58,500 RB), Pakistan (34,200 RB), Bangladesh (22,300 RB), and Turkey (20,800 RB).
- For 2019-2020, net sales of PIMA totaling 600 RB were primarily for Turkey (300 RB) and South Korea (300 RB).
- PIMA Exports of 4,600 RB were down 42 percent from the previous week and 27 percent from the prior 4-week average. The destinations were primarily to Pakistan (1,300 RB), China (1,100 RB), Turkey (600 RB), Bahrain (400 RB), and Indonesia (400 RB).

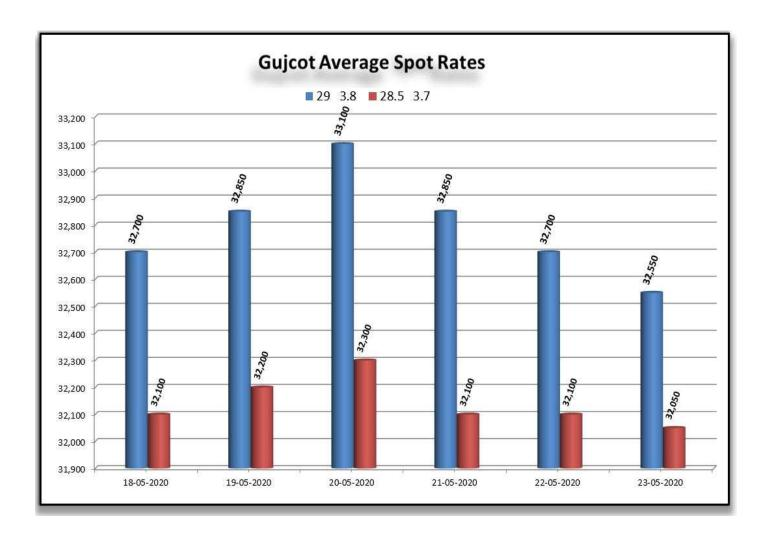


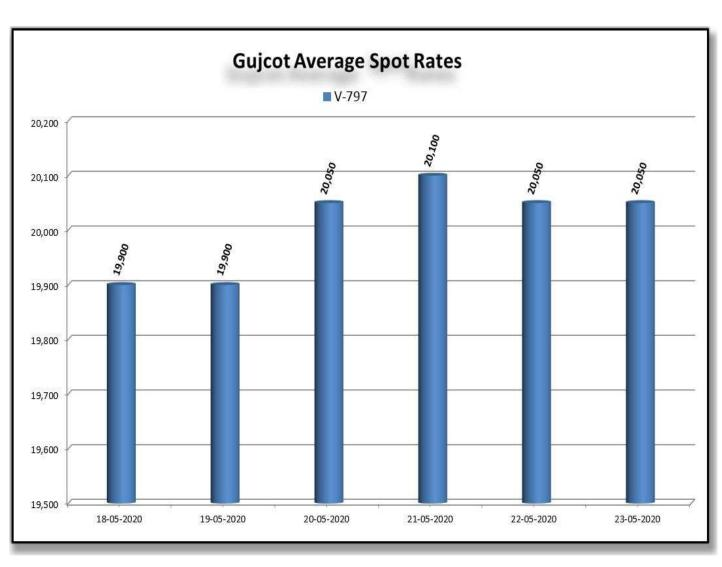
Gujarat Spot Rate Weekly Changes								
	Variety Staple Mic. 16-05-2020 23-05-2020		Change	Change (in Per.)				
Variety		Mic. 16-05-2020	16-05-2020	16-05-2020	23-05-2020	w/w	w/w	
Shankar 6	29 mm	3.8	32,550	32,550	0	0.00%		
Shankar 6	28.5 mm	3.7	32,050	32,050	0	0.00%		
V-797 13 % Trash		19,600	20,050	450	2.24%			
MCX Spot Rate		15,520	15,750	230	1.46%			
USD-INR Exchar	nge		75.56	75.95	0.39	0.51%		

Average Rate of Last week							
Variety		D. 4.	Price	Range	. 0165		
	Staple Length	Mic.	Low	High	Average Of 6 Days		
Shankar 6	29	3.8	32,550	33,100	32,792		
Shankar 6	28.5	3.7	32,050	32,300	32,142		
Shankar 6	28	3.6	No Quote	No Quote	No Quote		
Shankar 6	27	3.2	No Quote	No Quote	No Quote		
Shankar 6	26	3.0	No Quote	No Quote	No Quote		
V-797 13% Trash		19,900	20,100	20,008			
M	CX Spot Rate		15,670	15,880	15,773		
USD	Exchange Rate		75.61	75.95	75.81		

Rate of Last Week							
Date	29 3.8	28.5 3.7	V-797	MCX Spot Rate	USD-INR Exchange		
18-05-2020	32,700	32,100	19,900	15,670	75.91		
19-05-2020	32,850	32,200	19,900	15,770	75.63		
20-05-2020	33,100	32,300	20,050	15,880	75.79		
21-05-2020	32,850	32,100	20,100	15,820	75.61		
22-05-2020	32,700	32,100	20,050	15,750	75.95		
23-05-2020	32,550	32,050	20,050	15,750	75.95		



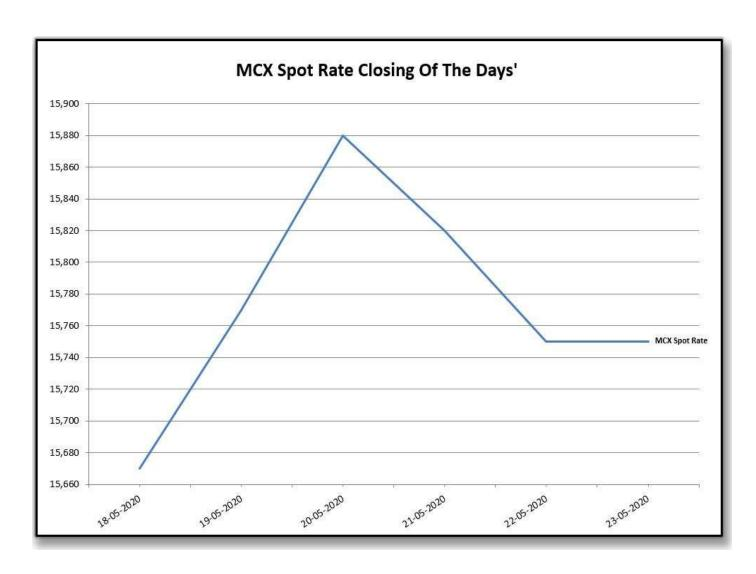


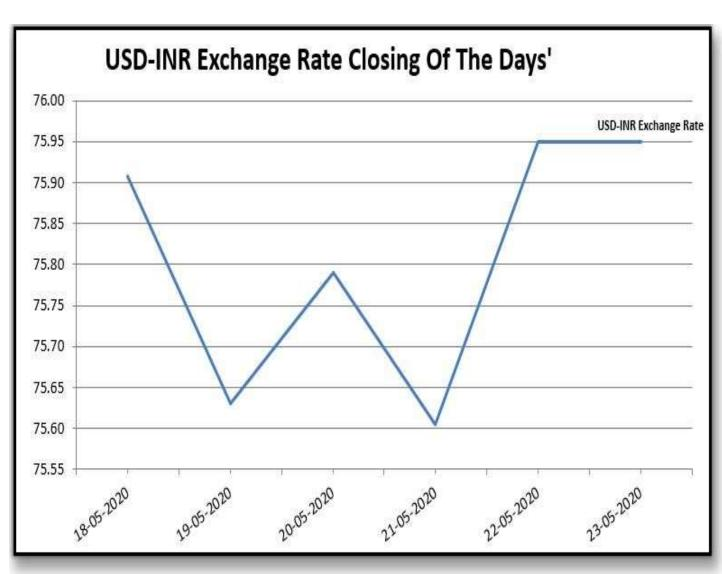




### GUJCOT TRADE ASSOCIATION

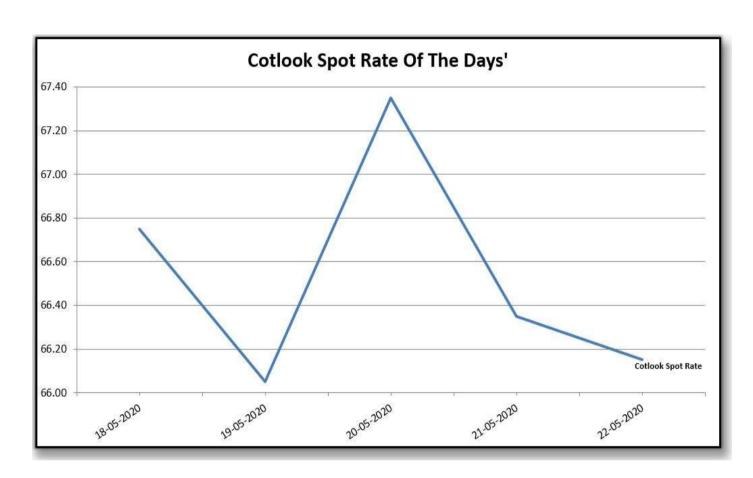
WEEKLY REPORT 23-MAY-2020

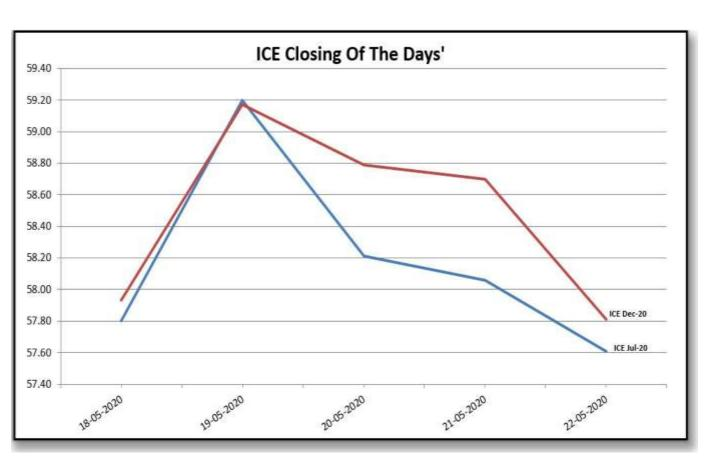






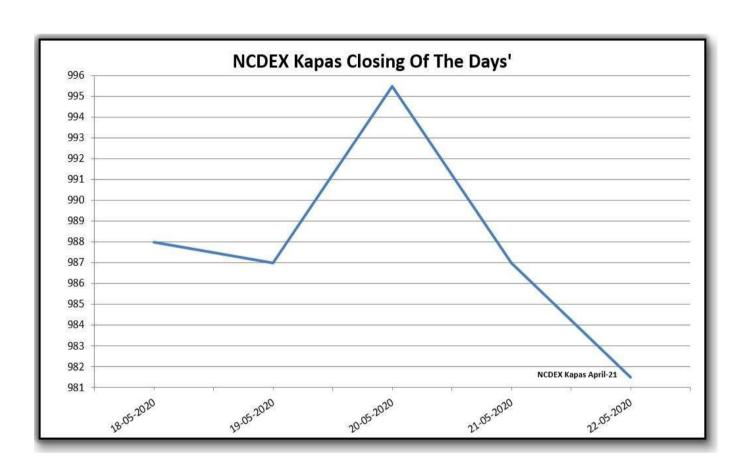
Foreign Indices						
	Cotlook	ICI	E			
Date	Spot Rate	Jul-20	Dec-20			
18-05-2020	66.75	57.80	57.93			
19-05-2020	66.05	59.20	59.17			
20-05-2020	67.35	58.21	58.79			
21-05-2020	66.35	58.06	58.70			
22-05-2020	66.15	57.61	57.81			

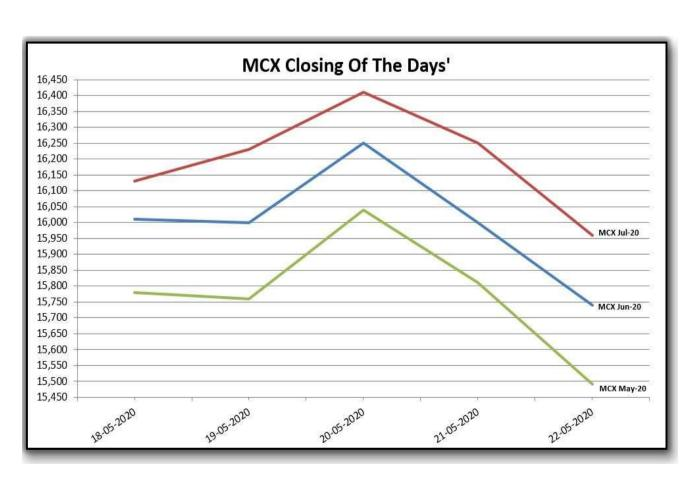






Indian Indices						
	NCDEX Kapas	MCX				
Date	30-Apr-2021	May-20	Jun-20	Jul-20		
18-05-2020	988.00	15,780	16,010	16,130		
19-05-2020	987.00	15,760	16,000	16,230		
20-05-2020	995.50	16,040	16,250	16,410		
21-05-2020	987.00	15,810	16,000	16,250		
22-05-2020	981.50	15,490	15,740	15,960		

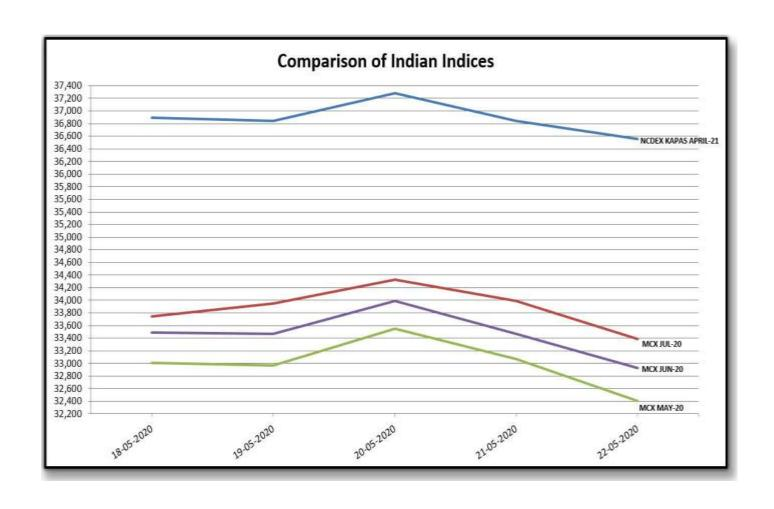






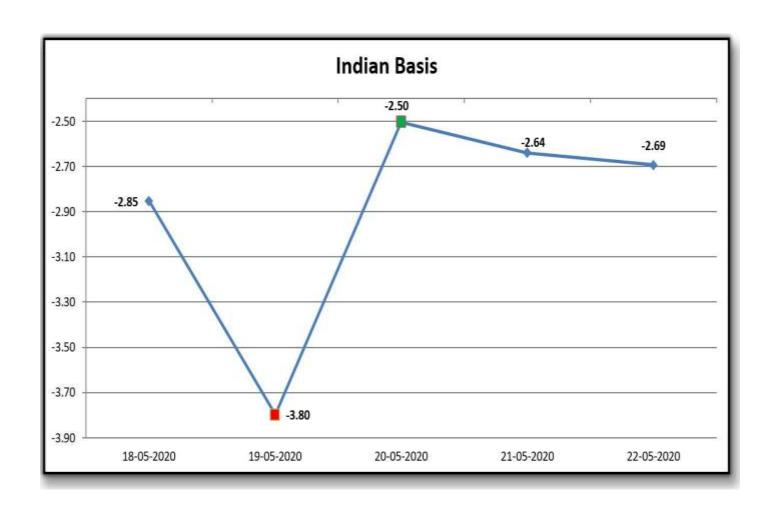
Indian Indices in Candy Rate						
Data	NCDEX Kapas					
Date	April	May-20	Jun-20	Jul-20		
18-05-2020	36,894	33,007	33,488	33,739		
19-05-2020	36,841	32,965	33,467	33,948		
20-05-2020	37,286	33,551	33,990	34,325		
21-05-2020	36,841	33,070	33,467	33,990		
22-05-2020	36,554	32,400	33,923	33,384		

Remark :- For NCDEX Kapas we have taken seed rate 500/20 Kg to convert in Candy.





Indian Basis						
DATE	29 MM	USD-INR	CENTS/LB	ICE JUL	BASIS	
18-05-2020	32,700	75.91	54.95	57.80	-2.85	
19-05-2020	32,850	75.63	55.40	59.20	-3.80	
20-05-2020	33,100	75.79	55.71	58.21	-2.50	
21-05-2020	32,850	75.61	55.42	58.06	-2.64	
22-05-2020	32,700	75.95	54.92	57.61	-2.69	





#### **IN THE WEEK AHEAD**

- Friday at 2:30 p.m. Central Commitments of Traders
- Tuesday at 3:00 p.m. Central Crop Progress Report
- Friday at 7:30 a.m. Central Export Sales Report
- Friday at 2:30 p.m. Central Cotton-On-Call

One stop solution for all cotton related reports and information.

Visit <a href="https://www.gujcot.com">https://www.gujcot.com</a>. It's updated every day in real time.

#### You can view

- Gujarat Daily Spot Rate at 5:30 pm and Historical Data
- Gujarat Latest Pressing Report and Historical Data
- Daily Weather Report
- Cotton Advisory Board Balance sheet and Area, Production, Yield reports from cotton season 1991-1992 to 2017-2018 estimate available from Menu->Reports
- All Historical Gujcot Weekly Reports Menu->Reports
- All India Cotton Sowing data
- Gujarat Cotton Sowing District wise Report
- US Export Sales Report
- US Crop Progress Report
- China Cotton Auction Update
- International Cotton Indices and Spot Rates.
- USDA WASDE Report
- ICE Cotton On Call Report
- And All other National & International reports and upcoming events

#### **Report Sponsors:**

Click on Sponsor's Logo to visit Sponsor's Website







### Report prepared by

Kalpesh Patel

Manager

**Gujcot Trade Association**